IAITAM ACE 2025

ITAM - Another Brick In The Wall



Alex Geuken - Xensam















Software Asset Management is about saving cost.

- GOALS
- YEARLY BRAKEDOWN

2025

• DAILY HADITO

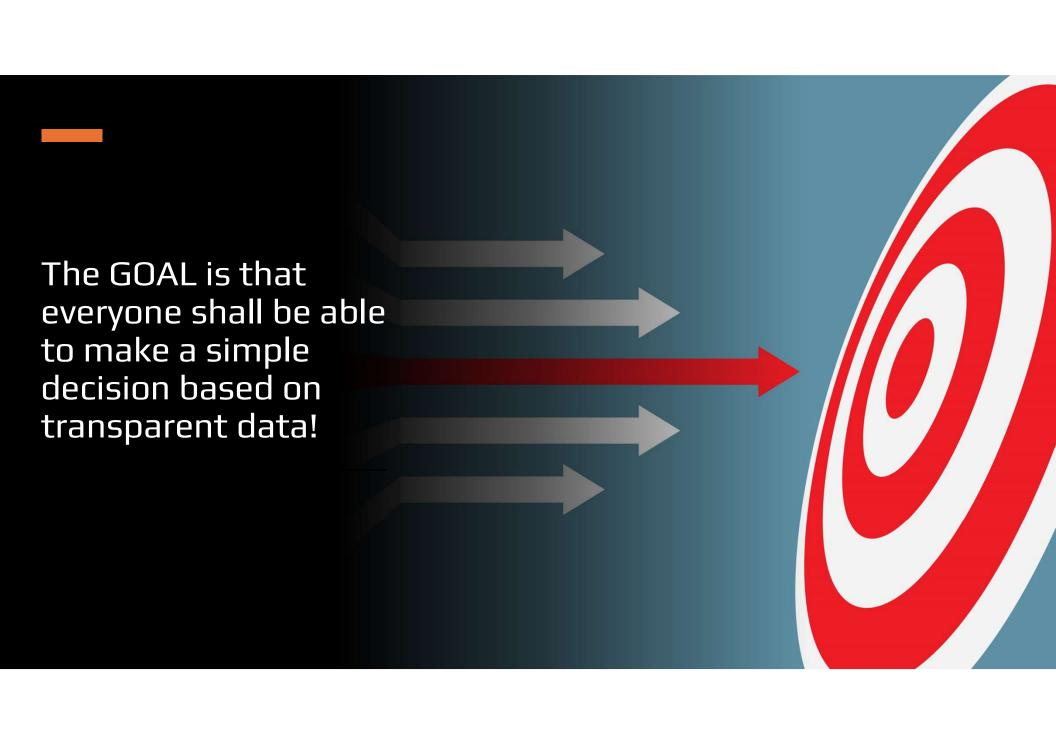
													20	23													
		Ja	nua	iry					Fe	bru	ary					N	larc	h					1	Apri	1		
Su	Mo	Tu	We	Th	Fr	Sa	Su	Mo	Tu	We	Ths	Fr	Sa	Su	Mo	Tu	We	Ths	Fr	Sa	Su	Mo	Tu	We	Th	Fr	Si
20			1	2	3	4			21	29	30		1			25	25		23	1			1	2	3	4	5
5	6	7	8	9	20	21	2	3	4	5	6	7	8	2	3	4	S	6	7	8	6	7	8	9	20	11	1
12	13	54	25	16	17	28	9	20	11	12	13	54	15	9	10	11	12	13	54	25	13	54	25	26	17	18	1
29	20	21	22	23	24	25	16	17	23	29	20	21	22	36	17	13	19	20	21	22	20	21	22	23	24	25	2
26	27	28	29	30	31		23	24	25	26	27	28		23	24	25	26	27	28	29	27	28	29	30			
		4		6		8			4		6		3.	30	31				4		4		6		8	9	
		1	May	,						June							July						Α	ugu	st		
Su	Mo	Tu	We	Th	Fr	Sa	Su	Mo	Tu	We	Th	Fr	Sa	Su	Mo	Tu	We	Th	Fr	Sa	Su	Mo	Tu		The	Fr	5
			30	1	2	3	1	2	3	4	5	6	7	29		1	2	3	4	5		28		30		1	1
4	S	6	7	8	9	20	8	9	20	11	12	13	14	6	7	8	9	20	11	12	3	4	S	6	7	8	1
11	12	13	54	15	36	17	15	16	17	18	19	20	21	13	14	15	36	17	28	19	10	11	12	13	54	15	1
18	19	20	21	22	23	24	22	23	24	25	26	27	28	20	21	22	23	24	25	26	17	28	29	20	21	22	2
25	26	27	28	29	30	31	29	30				4		27	28	29	30	31			24	25	26	27	28	29	3
		3	4		6		6		3	9	10				4		6		1	9	31				4		
September					October						November						December										
Su	Mo	Tu	We	Th	Fr	Sa	Su	Mo	Tu	We	Th	Fr	Sa	Su	Mo	Tu	We	Th	Fr	Sa	Su	Mo	Tu	We	Th	fr	1
	1	2	3	4	5	6	28	29	30	1	2	3	4	26		28	29	30	31	1		1	2	3	4	5	-
7	8	9	20	11	12	23	5	6	7	8	9	20	11	2	3	4	S	6	7	8	7	8	9	20	11	12	1
54	15	26	17	18	29	20	12	13	54	15	26	17	18	9	10	11	12	13	54	25	14	25	36	17	28	19	2
21	22	23	24	25	26	27	19	20	21	22	23	24	25	56	17	23	19	20	21	22	21	22	23	24	25	26	2
28	29	30				4	26	27	28	29	30	31		23	24	25	26	27	28	29	28	29	30	31			
			8						4				3	30				4		6	4		6		- 3	9	
												ON	nt-Free	Cilend	w.Con	1											

WE FIRST MAKE OUR
HABITS,
AND THEN OUR HABITS
MAKE US.

INSPIYR.COM









User Cost vs User Need?



User – Cost – Apps – Al VALUE









GOALS

Savings 2025
Top Tier Renewals
Tail end spendings
Reduction, Removal, Replacement
(Negotiacion and Automation)











Value Calendar

Where do you start? Whats the 2025 goal?


- How many vendors can you reduce?
- When is the deadline?
- What can you reduce, replace, remove?
 - User? Installation? Price? Suite?

Evaluate the vendor in a different way, what can be replaced with AI?









Vendor evaluation

Vendor	Users	Installations	Spend	Value	Compliance	Audit Risk	Renewal	REDUCE/REPLACE/REMOVE
Microsoft	10 000	10 000	10 MIL USD	XXX	SQL, Windows Server	LOW	December	Reduce
SAP	5000	5	8 Mil USD	XXX	ERP	High	March	Reduce
Oracle	500	1500	6 Mil USD	xxx	Oracle DB, Java	High	June	Remove
IBM	150	800	1,5 MIL USD	xxx	IBM DB2	High	September	Remove
Vmware	15	2500	2,5 MIL USD	XXX	V-Center	High	November	Replace





DATA DETAILS

Now to then, expectations

Decisions - Speed

Commuication

DATA REVIEW





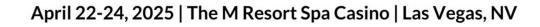
VS














Change DATA to Valuable DATA!

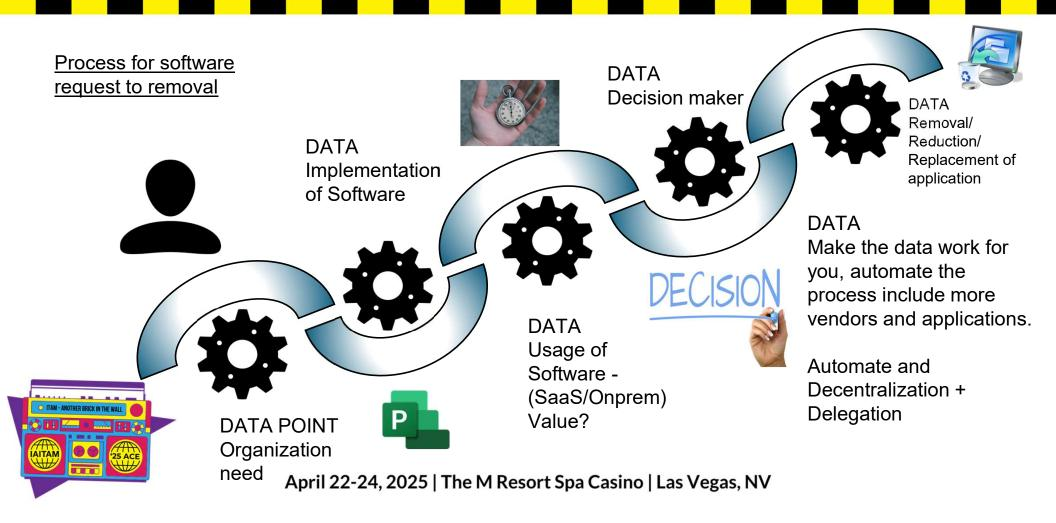


ALL DATA IN ONE PLACE!

RIGHT DATA FOR THE RIGHT PERSON







HOW DO YOU MAKE IT SIMPLE AND AUTOMATED?









Data Analyst



WHO IS INVOLVED?

Procurement



SAM Manager



Negotiation (Vendor Manager)










RETHINK SAM OWN BUILT APPS VS VENDORS?


servicenow











TODA




TODAY/TOMORROW



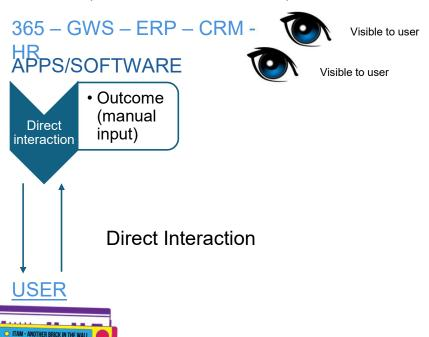
FUTURE







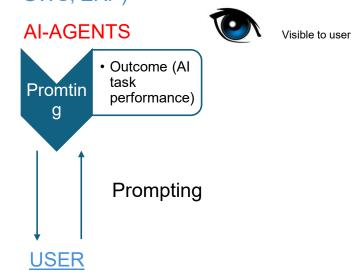
TODAY (Software as a Service)



FUTURE (Service as a Software)

DATA (only cofe functions remain (365, GWS, ERP)

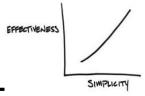






SUMMARY

- **➤ Daily Savings GOOD HABITS**
- > Value Calendar MAKE YOUR PL
- Make it EASY Transparency and delegation











MAKE IT / EASY! MAKE IT A HABIT!

3Rs REDUCE REPLACE REMOVE





Connect with Me!



+46 725 84 89 49



Alex.geuken@xensam.com



https://www.linkedin.com/in/alex-geuken/



